



# **SPLIT-CORE CURRENT TRANSFORMER** JSXXFL-XXX-333mV series

































JS series of split-core current transformer offers 333mV at secondary from sensed primary current. Without using secondary CT inside of meter, users directly connect JS series to a meter for high accuracy metering application. It enables one meter to be adopted for various current rating by only changing primary CT so it makes compact design meter and reduces developing cost. Also, over-voltage protection circuit is included to offer safe, fast and cost effective installation.

# **APPLICATIONS**

- Power meter
- Switchgear
- Distributed measurement systems
- General Sets
- Control panels

## **FEATURES**

- PC spring, secure locking hinge, one-touch structure make easy to install to the existent equipments such as a power distribution boards.
- Isolated plastic case recognized according to UL94-V0
- UL / EN 61010 1 certified

## **BENEFITS**

- · Small-size, light-weight
- Simple Installation
- Over-Voltage protection circuit is installed.

# **NOTICE**

- If you impact the core surface, internal core material could be damaged.
- Customizing output lead wire

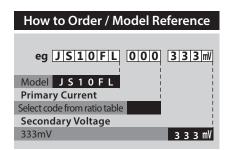
# **SPECIFICATION**

| Accuracy                    | Class 1.0                            |
|-----------------------------|--------------------------------------|
| System Voltage              | 720V(0.72kV)                         |
| Overload withstand          | 1.2 times rated current continuously |
| Compliant with              | IEC/EN61869-2 & IEC61010-1           |
| Operating Temperature Range | -20°C to 55°C                        |
| Relative Humidity           | 0-85% non-condensing                 |
| Test Voltage                | 3kV for 1minute                      |
| Frequency Range             | 50/60Hz                              |
| Protection Level            | 3.0V0-P                              |
| Insulation Category         | CAT II or CAT III 600VAC             |



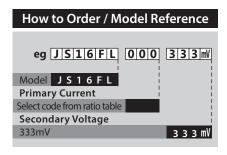


### **CURRENT TRANSFORMER RATIOS**



| Current Transformer Ratios |          |            |         |      |  |  |  |
|----------------------------|----------|------------|---------|------|--|--|--|
| Duimanu                    | Mete     | ring Burde | n(VA)   |      |  |  |  |
| Primary<br>Current         | cl. 0.2S | cl. 0.5S   | cl. 1   | Code |  |  |  |
| (A)                        | cl. 0.3  | cl. 0.6    | cl. 1.2 |      |  |  |  |
| 5                          |          |            | 0.05    | 005  |  |  |  |
| 10                         |          |            | 0.05    | 010  |  |  |  |
| 50                         |          |            | 0.05    | 050  |  |  |  |
| 75                         |          |            | 0.05    | 075  |  |  |  |
|                            |          |            |         |      |  |  |  |
|                            |          |            |         |      |  |  |  |
|                            |          |            |         |      |  |  |  |
|                            |          |            |         |      |  |  |  |
|                            |          |            |         |      |  |  |  |
|                            |          |            |         |      |  |  |  |
| 333mV Secondary            |          |            |         |      |  |  |  |

Accuracy conforms to IEC 61869-2 & IEEE/ANSI C57.13 meets the measuring range from 1 to 120 % of In



| Current Transformer Ratios |                     |          |         |          |  |  |
|----------------------------|---------------------|----------|---------|----------|--|--|
| Duimenu                    | Metering Burden(VA) |          |         |          |  |  |
| Primary<br>Current         | cl. 0.2S            | cl. 0.5S | cl. 1   | Code     |  |  |
| (A)                        | cl. 0.3             | cl. 0.6  | cl. 1.2 |          |  |  |
| 100                        |                     |          | 0.05    | 100      |  |  |
|                            |                     |          |         |          |  |  |
|                            |                     |          |         |          |  |  |
|                            |                     |          |         |          |  |  |
|                            |                     |          |         |          |  |  |
|                            |                     |          |         |          |  |  |
|                            |                     |          |         |          |  |  |
|                            |                     |          |         |          |  |  |
|                            |                     |          | 333mV S | econdary |  |  |
|                            |                     |          | 333mV S | econda   |  |  |

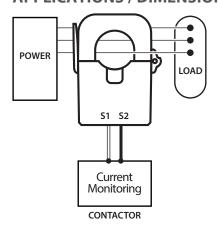
Accuracy conforms to IEC 61869-2 & IEEE/ANSI C57.13 meets the measuring range from 1 to 120 % of In

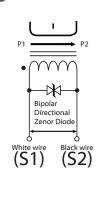
| How to Order / Model Reference               |
|--|
| eg [J S 2 4 F L] [0 0 0] [3 33 m             |
| Model JS24FL                                 |
| Primary Current Select code from ratio table |
| Secondary Voltage                            |
| 333mV 3 3 3 mV                               |

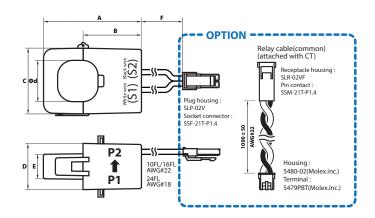
| Cui     | Current Transformer Ratios |           |         |          |  |  |  |
|---------|----------------------------|-----------|---------|----------|--|--|--|
| Primary | Meter                      | ing Burde | en(VA)  |          |  |  |  |
| Current | cl. 0.2S                   | cl. 0.5S  | cl. 1   | Code     |  |  |  |
| (A)     | cl. 0.3                    | cl. 0.6   | cl. 1.2 |          |  |  |  |
| 100     |                            |           | 0.05    | 100      |  |  |  |
| 200     |                            |           | 0.05    | 200      |  |  |  |
|         |                            |           |         |          |  |  |  |
|         |                            |           |         |          |  |  |  |
|         |                            |           |         |          |  |  |  |
|         |                            |           |         |          |  |  |  |
|         |                            |           |         |          |  |  |  |
|         |                            |           |         |          |  |  |  |
|         |                            |           |         |          |  |  |  |
|         |                            |           | 333mV S | econdary |  |  |  |

Accuracy conforms to IEC 61869-2 & IEEE/ANSI C57.13 meets the measuring range from 1 to 120 % of In

# **APPLICATIONS / DIMENSIONS**







Unit : mm

| Model  | Α    | В    | C    | D    | E    | F      | Ød |
|--------|------|------|------|------|------|--------|----|
| JS10FL | 40.5 | 23   | 23.7 | 26.6 | 14.5 | 150±20 | 10 |
| JS16FL | 45   | 26   | 30   | 31.6 | 18.8 | 150±20 | 16 |
| JS24FL | 65   | 37.5 | 45   | 33.7 | 21.1 | 200±20 | 24 |



# Revenue-grade Split-core Current Transformer JSXXSL-XXX-333mV series







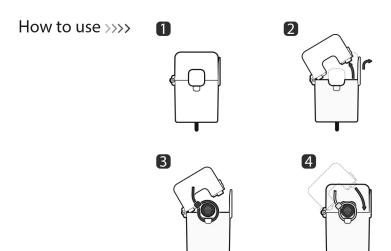












JS series of split-core current transformer offers 333mV at secondary from sensed primary current. Without using secondary CT inside of meter, users directly connect JS series to a meter for high accuracy metering application. It enables one meter to be adopted for various current rating by only changing primary CT so it makes compact design meter and reduces developing cost. Also, over-voltage protection circuit is included to offer safe, fast and cost effective installation.

# >>>> Applications

- Power meter
- Switchgear
- Distributed measurement systems
- General Sets
- Control panels

### >>>> Benefits

- Small-size, light-weight
- Simple Installation
- Over-Voltage protection circuit is installed.

### >>>> Features

- PC spring, output-terminal, secure locking hinge, one-touch structure make easy to install to the existent equipments such as a power distribution boards.
- Isolated plastic case recognized according to UL94-V0
- UL / EN 61010 1 certified

#### >>>> Notice

- Core contact surface is waterproofed, however if it gets rusty, you could reuse after removing rusts with spraying WD-40 or CRC5-56 on the rusted side
- Customizing output lead wire

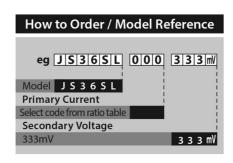
www.hqsensing.com

## >>>> Specification

| Accuracy                    | Class 1.0                            |
|-----------------------------|--------------------------------------|
| Output Terminals            | 2 X M3-Screw, with Terminals cover   |
| System Voltage              | 720V(0.72kV)                         |
| Overload withstand          | 1.2 times rated current continuously |
| Compliant with              | IEC/EN60044-1 & IEC61010-1           |
| Operating Temperature Range | -20°C to 55°C                        |
| Relative Humidity           | 0-85% non-condensing                 |
| Test Voltage                | 3kV for 1 minute                     |
| Frequency Range             | 50/60Hz                              |
| Protection Level            | 3.0V0-P                              |
| Insulation Category         | CAT II or CAT III 600VAC             |



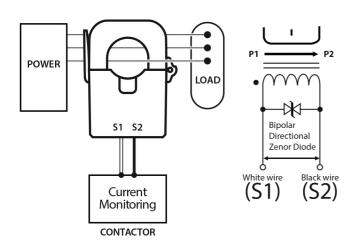
Tel: +82-31-577-2280 E-mail: contact@hqsensing.com

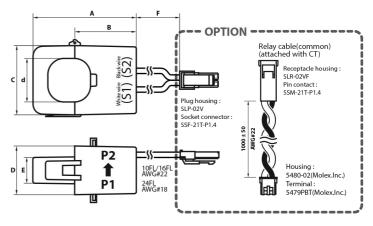


| Current Transformer Ratios |          |            |         |          |  |  |
|----------------------------|----------|------------|---------|----------|--|--|
| Primary                    | Mete     | ring Burde | en(VA)  |          |  |  |
| Current                    | cl. 0.2S | cl. 0.5S   | d. 1    | Code     |  |  |
| (A)                        | cl. 0.3  | cl. 0.6    | cl. 1.2 |          |  |  |
| 400                        |          |            | 0.05    | 400      |  |  |
| 600                        |          |            | 0.05    | 600      |  |  |
|                            |          |            |         |          |  |  |
|                            |          |            |         |          |  |  |
|                            |          |            |         |          |  |  |
|                            |          |            |         |          |  |  |
|                            |          |            |         |          |  |  |
|                            |          |            |         |          |  |  |
|                            |          |            |         |          |  |  |
|                            |          |            | 333mV S | econdary |  |  |

Accuracy conforms to IEC61869-2 & IEEE/ANSI C57.13 meets the measuring range from 1 to 120 % of In

# >>>> Applications / Dimensions





|   |        |      |    |      |      |      |        | Unit : mn |
|---|--------|------|----|------|------|------|--------|-----------|
| I | Model  | Α    | В  | С    | D    | E    | F      | Ød        |
| I | JS36SL | 82.4 | 48 | 57.1 | 40.2 | 21.1 | 200±20 | 36        |
|   |        |      |    |      |      |      |        |           |

www.hqsensing.com



Tel: +82-31-577-2280 E-mail: contact@hqsensing.com